

# Sitecore Intranet Portal Main Settings

The description of all settings in a SIP Main Settings item.



## **Table of Contents**

Chapter 1	Main Settings Item Sections and Fields	
	ata Section	
1.1.1	Activity linktext (activitylinktext)	
1.1.2	Back link text (backlinktext)	7
1.1.3	Back to overview link text (backtooverviewlinktext)	
1.1.4	Browser title (browsertitle)	8
1.1.5	Auto archiving - default number of days before archiving news items (DefaultArchiveDays)	8
1.1.6	Canteen: Coming week header (CanteenComingWeekHeader)	
1.1.7	Canteen: Todays menu header (CanteenTodaysMenuHeader)	
1.1.8	Footer (footer)	9
1.1.9	List: Read more text (listreadmoretext)	
1.1.10	Long date format (LongDateFormat)	
1.1.11	ShortDateFormat (ShortDateFormat)	
1.1.12	PhonebookNoResultsText (PhonebookNoResultsText)	11
1.1.13	Also search in username when searching for initials (PhonebookSearchInUsername)	12
1.1.14	Searchtext, topmenu (searchadvanced)	
1.1.15	Searchlink (searchlink)	13
1.1.16	Top date format (topdateformat)	
1.1.17	Top logo (toplogo)	13
1.1.18	Printlayout body (printbody)	
1.1.19	FAQ: Moderated by text (FaqModeratedByText)	14
1.1.20	FAQ: Select Group text (FaqSelectGroupText)	
1.1.21	DomainPublicName - The hostname to use when generating URLs (e.g. 'Send to a friend	d')
(Domai	nPublicName)	
1.1.22	ContentIsUnvailableInLanguage (ContentIsUnvailableInLanguage)	16
1.1.23	AvailableLanguagesText (AvailableLanguagesText)	
1.1.24	ContentIsProhibitedInLanguage (ContentIsProhibitedInLanguage)	17
1.1.25	TopMenuIncludeTemplates (TopMenuIncludeTemplates)	18
1.2 U	pdate Index	19
1.2.1	Number of days to show history for (UpdatedDays)	19
1.2.2	Updated items - include templates (UpdatedItemsIncludeTemplates)	
1.2.3	Item where the UpdateList is placed (UpdateListLink)	19
1.2.4	UpdateResultsPerPage (UpdateResultsPerPage)	
1.3 P	ersonal Context	21
1.3.1	Header (PersContextHeader)	
1.3.2	Toggle visibility - help text (PersContextToggleHelpText)	21
1.3.3	Favorites header (PersContextFavoritesHeader)	21
1.3.4	Favorites add - help text (PersContextFavoritesAddHelpText)	
1.3.5	Favorites remove - help text (PersContextFavoritesRemoveHelpText)	22
1.3.6	PersContextSetCanteen (PersContextSetCanteen)	23
1.4 Fi	rontend Editing	
1.4.1	Form: Cancel button text (frontendeditingbuttoncancel)	24
1.4.2	Form: Delete button text (frontendeditingbuttondelete)	24
1.4.3	Form: Save button text (frontendeditingbuttonsave)	25
1.4.4	Form: Confirm Delete message (frontendeditingconfirmdelete)	
1.4.5	Error: File not found (frontendeditingerrorfilenotfound)	
1.4.6	Frontend upload limit (frontendeditingfilesizelimit)	
1.4.7	Icon: Add new (frontendeditingiconaddnew)	
1.4.8	Icon: Edit (frontendeditingiconedit)	
1.4.9	Path to public media folder (frontendeditingsavepath)	



1.4.10	Header, datachanneling (frontendeditingdatachanneltext)	
1.4.11	Icon, datachanneling (frontendeditingdatachannelicon)	
1.4.12	Auto versioning enabled for (AutoVersioningEnabledFor)	
1.4.13	Message: validation error (frontendeditingValidationError)	
1.4.14	Message: Required field error (frontendeditingRequiredFieldMsg)	
1.4.15	Error: Protected item (frontendeditingErrorProtectedItem)	32
1.4.16	Error: User does not have write access to the current language	22
(Ironte) 1.4.17	ndeditingErrorAccess) Error: Locked item (frontendeditingErrorItemLocked)	
1.5 B 1.5.1	ackend Editing SetAuthorAutomatically (SetAuthorAutomatically)	34
	ata Channel	
	Disable the Data Channel Framework (dtdisabled)	
1.6.1 1.6.2		
	'all groups' button text (dtcallgroups) 'My groups' button text (dtcmygroups)	30
1.6.3		
1.6.4 1.6.5	Reset button text (dtcreset)	
	Tooltip text (dtctooltip)	
	ews Options	38
1.7.1	Date Format (newsdateformat)	
1.7.2	Date format lists (newsdateformatlists)	
1.7.3	News frontpage: item count (newsfrontpageitemcount)	
	uthor	
1.8.1	Author (authorauthor)	
1.8.2	Remarks (authorremarks)	
1.8.3	Updated (authorupdated)	
1.8.4	Message: Author is not specified (authorNotSpecified)	
	ist Options	
1.9.1	Header, date of birth (dlheaderbirthdate)	
1.9.2	Header, cell phone (dlheadercell)	
1.9.3	Header, date (dlheaderdate)	
1.9.4	Header, department (dlheaderdepartment)	
1.9.5	Header, document (dlheaderdocument)	
1.9.6	Header, e-mail (dlheaderemail)	
1.9.7	Header, employee (dlheaderemployee)	
1.9.8	Header, initials (dlheaderinitials)	
1.9.9	Header, local number (dlheaderlocal)	
1.9.10	Header, location (dlheaderlocation)	
1.9.11	Header, name (dlheadername)	
1.9.12	Header, telephone (dlheaderphone)	
1.9.13	Header, 'refers to' (dlheaderrefersto)	54
1.9.14	Header, title (dlheadertitle)	
1.9.15	Header, type (dlheadertype)	
1.9.16	Header, weblog link (dlheaderweblog)	
1.9.17	Paging size (dlpagingsize)	
	end Page	
1.10.1	Close window text (sendpage_closewindowtext)	
1.10.2	Headline (sendpage_headline)	
1.10.3	Body (sendpage_body)	60
1.10.4	Prefix - from (sendpage_prefixfrom)	
1.10.5	Prefix - to (sendpage_prefixto)	
1.10.6	Prefix - message (sendpage_prefixmessage)	
1.10.7	Submit button text (sendpage_submitbuttontext)	
1.10.8	Body - sent (sendpage_bodysent)	
1.10.9	Body - error sending e-mail (sendpage_errortext)	63



1.10.10	Send new link text (sendpage_sendnewlinktext)	
1.10.11	SMTP server (sendpage_smtpserver)	
1.10.12	Mail body html (sendpage_mailbodyhtml)	
1.10.13	Mail body text (sendpage_mailbodytext)	
1.10.14	Mail link text (sendpage_maillinktext)	
1.10.15	Mail sender address (sendpage_mailsenderaddress)	
1.10.16	Mail sender name (sendpage_mailsendername)	
1.10.17	Mail subject (sendpage_mailsubject)	
	um	
1.11.1	Answers text (forumanswers)	
1.11.2	Author text (forumauthor)	.68
1.11.3	Button - new debate text (forumbuttonnewdebate)	
1.11.4	Button - reply text (forumbuttonreply)	.71
1.11.5	Button - to overview text (forumbuttontooverview)	
1.11.6	Created text (forumcreated)	
1.11.7	Title text (forumtitle)	
	ketplace	
1.12.1	Created by text (MarketPlaceCreated)	
1.12.2	Created Date text (MarketPlaceCreatedDate)	
1.12.3	Delete text (MarketPlaceDelete)	
1.12.4	MarketPlaceNoResultsText	
1.12.5	Title text (MarketPlaceTitle)	
1.13 Vac	ation Signup	
1.13.1	ErrorMessageEmail	
1.13.2	ErrorMessageName	.80
1.13.3	ErrorMessagePhone	.81
1.13.4	ErrorMessagePreferred	. 82
1.13.5	ErrorMessageWorkplace	
1.14 Acti	vity Search	
1.14.1	ActivitySearchCalendarText	
1.14.2	ActivitySearchDateText	.85
1.14.3	ActivitySearchFromText	.86
1.14.4	ActivitySearchNoResultsText	.86
1.14.5	ActivitySearchSearchText	. 88
1.14.6	ActivitySearchToText	. 89
1.14.7	ActivitySearchTypeText	. 90
1.15 Sea	arch	.91
1.15.1	Item Not Found Message	.91
1.15.2	Results per page	. 93
1.16 Slid	eshow	.94
1.16.1	SlideshowButtonStartText	.94
1.16.2	SlideshowButtonPauseText	. 95
1.16.3	SlideshowButtonPreviousText	.96
1.16.4	SlideshowButtonNextText	.97
1.16.5	SlideshowThumbnailsLabel	. 98
1.16.6	SlideshowEditorTitle	. 99
1.16.7	SlideshowEditorSubTitle	100
1.16.8	SlideshowEditorUpload	
1.16.9	SlideshowEditorDelete	
	diaLibrary	
1.17.1	MediaPickerPublicRoot	
1.17.2	Max Image Width (MaxImageWidth)	
1.17.3	ListMaxImageWidth	
1.18 Sys	tem Folders	



1.18.1	ActivityCalendarFolder	105
1.18.2	ActivityTypesFolder	105
	DocumentTypesFolder	
	LocationsFolder	
1.18.5	PortalZonesFolder	105
1.18.6	TargetGroupsFolder	105
	ToplconLinksFolder	
	UserProfileFolder	
1.18.9	SlideshowsFolder	106



## **Chapter 1**

## **Main Settings Item Sections and Fields**

A Main Settings item defines presentation settings in a Sitecore Intranet site, for example: button titles, a top logo, date/time formats, email message content, etc. Main Settings items are located in the following folder:

/sitecore/system/IntranetSettings/MainSettings.

This document describes the settings available in such item. The item contains the following sections:

- 1.1 Data Section
- 1.2 Update Index
- 1.3 Personal Context
- 1.4 Frontend Editing
- 1.5 Backend Editing
- 1.6 Data Channel
- 1.7 News Options
- 1.8 Author
- 1.9 List Options
- 1.10 Send Page
- 1.11 Forum
- 1.12 Marketplace
- 1.13 Vacation Signup
- 1.14 Activity Search
- 1.15 Search
- 1.16 Slideshow
- 1.17 MediaLibrary
- 1.18 System Folders

The Norman Furniture demo site is used as an example in this document.



## 1.1 Data Section

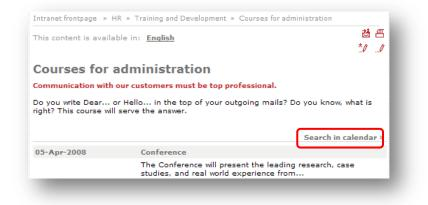
The description of settings located in the Data section of the Main Settings item.

## 1.1.1 Activity linktext (activitylinktext)

#### Type: text

**Description**: This setting contains a link title which will be displayed while rendering an item based on the Intranet. Activitylist template if there is at least one activity under /sitecore/content/Intranet/Home/Site tools/Activities location which meets the condition specified in the Activity Types field of the current Activity List item.

#### Front-end view:



## 1.1.2 Back link text (backlinktext)

### Type: text

**Description**: This setting is used to specify single title for all 'back' links on the site. By default this setting affects only the SendPage layout behaviour.

#### Front-end view:

🧀 Sitecore Intranet by ABU - Windows Internet Expl	lorer 📃 🗆 🕨
An error occured when trying to send the mail. Back	Close window

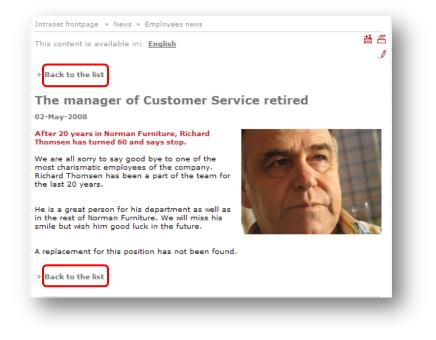
## **1.1.3** Back to overview link text (backtooverviewlinktext)

Type: text



**Description**: This setting is used to specify single title for all 'back' links which lead from an item to a parent item containing the overview list (for example 'back' link on specific news page which leads to the news overview list).

#### Front-end view:

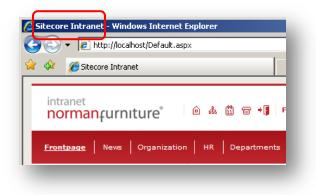


## 1.1.4 Browser title (browsertitle)

### Type: text

Description: This setting specifies the title of the browser window when browsing the site..

### Front-end view:



## 1.1.5 Auto archiving - default number of days before archiving news items (DefaultArchiveDays)

Type: text

Sitecore® is a registered trademark. All other brand and product names are the property of their respective holders. The contents of this document are the property of Sitecore. Copyright © 2001-2009 Sitecore. All rights reserved.



**Description**: This setting specifies a number of days after which news items will be archived. Note that value of the setting must exceed zero otherwise archiving process will not be performed.

## **1.1.6** Canteen: Coming week header (CanteenComingWeekHeader)

#### Type: text

**Description**: This setting specifies the heading which will be displayed when rendering an item based on the Intranet.Canteen template. Note that the heading will be rendered only if the item has at least one descendant based on the Intranet.Canteen Menu template. The Date field of descendant item(s) must contain future date.

#### Front-end view:

oming week:	
8-May-2008 odays menu will be inspired by South America	Namely Mexicol
bays mena win be inspired by South America	
	Read more »

## 1.1.7 Canteen: Todays menu header (CanteenTodaysMenuHeader)

Type: text

**Description**: This setting specifies the heading which will be displayed when rendering an item based on the Intranet.Canteen template. Note that the heading will be rendered only if the item has a descendant based on the Intranet.Canteen Menu template. The Date field of descendant item(s) must contain today's date.

#### Front-end view:



## 1.1.8 Footer (footer)

Type: rich text

Description: This setting specifies content for the footer of the site.



Message board Vacation houses Cafeteria Forum Gym Auction The employee of the month Quick polls	2	Employees' place
Cafeteria Forum Gym Auction The employee of the month	2	Message board
Forum Gym Auction The employee of the month	2	Vacation houses
Gym Auction The employee of the month	2	Cafeteria
Auction The employee of the month	2	Forum
The employee of the month	2	Gym
	2	Auction
Quick polls	2	The employee of the month
	2	Quick polls
Slideshows	2	Slideshows

## 1.1.9 List: Read more text (listreadmoretext)

#### Type: text

**Description**: This setting is used to specify titles links which lead to a specific item from a list of items (for example links in a list of news which lead to a specific news page for each list entry). By default this setting is used while rendering items based on the following templates: Intranet.NewsArchive, Intranet.Canteen, Intranet.DocumentList, Intranet.FAQSection, Intranet.NewsSection. It is also used in the Intranet UpdateList sublayout (Updates page for news), Intranet WebPart TopNewsTeasers sublayout (Focus webpart), Intranet NewsFrontpage rendering (front page for all news).

#### Front-end view:

	Intranet frontpage » News » Updates			
D News	This content is available in: <b>English</b>	<b>#</b> 2		
D Corporate news	This concent is available in English	*øl		
D Sales news	Latest intranet updates	Latest intranet updates This page makes sure that you always know about all activities on the intranet. It gives		
D Employees news				
D Weblogs	you an overview of the latest updates.			
D Updates	20-Nov-2008 17:20:51 Conference	Read more		
	20-Nov-2008 15:36:37 new course	Read more		

## 1.1.10 Long date format (LongDateFormat)

Type: text



**Description**: This setting is used to specify single long date format for the whole site. By default this setting is used while rendering items based on the following templates: Intranet.ForumItem, Intranet.Weblog.Entry, Intranet.PersonalWeblog.Root, Intranet.Weblog.Archive and Intranet.Weblog.Root.

#### Front-end view:

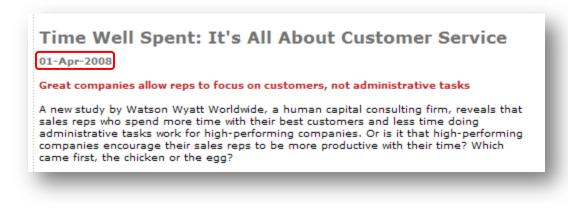
Latest intranet	updates	
This page makes sure tha you an overview of the la		ctivities on the intranet. It gives
20-Nov-2008 17:20:51	Conference	Read more »

## 1.1.11 ShortDateFormat (ShortDateFormat)

#### Type: text

**Description**: This setting is used to specify single short date format for the whole site. By default this setting is used while rendering items based on the following templates: Intranet.Activitylist, Intranet.Activity, Intranet.Canteen, Intranet.UserProfile. It is also used in the Intranet Content rendering (it is assigned to the various templates and to the sitemap, phonebook, etc.), RssFullInfo and RssOverView renderings (both are used by the RSS web part).

#### Front-end view:



## 1.1.12 PhonebookNoResultsText (PhonebookNoResultsText)

Type: rich text

**Description**: This setting is used to specify the message which will be displayed if search in the phonebook returns no results. By default this setting is used in the Intranet PhoneBook sublayout (phonebook service).



itle elephone no.	
ocal no.	
-mail	
nitials	
	Search
	database match your query. Please try broadening your search scope.

## 1.1.13 Also search in username when searching for initials (PhonebookSearchInUsername)

#### Type: checkbox

**Description**: This setting specifies the search logic that affects the Find employee web part and site phonebook search.

If the check box is cleared then the search for users (the Find Employee web part) will search for a given expression only in the "Name" and "Initials" fields of each user profile under /sitecore/content/Intranet/Home/UserInfo/. If the checkbox is selected, the Find Employee web part will search for a given expression also in the name of the user profile item (which coincides with the user

login). The search is case-insensitive.

The setting also affects the 'Initials' field of the site phonebook search in the same way. The setting does not affect other fields of the phonebook search.

## 1.1.14 Searchtext, topmenu (searchadvanced)

#### Type: text

**Description**: This setting is used to specify the link title of the site search service (top right corner of the site).

#### Front-end view:

Search



## 1.1.15 Searchlink (searchlink)

Type: link

**Description**: This setting specifies the link to the site search service item. By default this setting contains the link to the /sitecore/content/Intranet/Home/Site tools/Search item.

## **1.1.16** Top date format (topdateformat)

Type: text

Description: This setting specifies the format of the date which is displayed at the top of the site.

Front-end view:

HR   Departments   Management   Employees' place	🖻 晶 🛍 🗃 + 🛛 Friday, November 21
	HR   Departments   Management   Employees' place

## 1.1.17 Top logo (toplogo)

Type: image

**Description**: This setting specifies a link to the image that is used as top logo of the site. Note that the setting will be used only if Toplogo field in Sitecore Intranet Portal skin item is not specified.

### Back-end view:





intranet normanfurnıture <sup>®</sup>	0 & 🛱 🖶 📲
Frontpage News Organization	HR Departments
	Intranet frontpage

## 1.1.18 **Printlayout body (printbody)**

Type: rich text

**Description**: This setting specifies the content which is displayed at the top of a print preview page. **Front-end view**:

<b>* 🕸 *</b>	🏠 + 🔊 - 🖶 + 📴 Page + 🎯 Tools + 🕢 + 📚 🎎 📕 🦄
	intranet normanfurniture This is a print preview page
	Blogs
	Every individual in management has their own blog. Read the thoughts of the manager of your department and let him/her know what you think about their opinions.

## 1.1.19 FAQ: Moderated by text (FaqModeratedByText)

### Type: text

**Description**: This setting specifies the text that will be displayed if the item Moderator name field specified (Moderator section of the item). The item must be based on the Intranet.FAQSection template.



### Front-end view (edit mode):

Moderator Moderator name	
Aoderator picture /Norman Furniture/HR/504540_businessman_cell_phone jpg	

### Front-end view:

Choose in FAQ-group	
	9 30
	Moderated by: Mark

## 1.1.20 FAQ: Select Group text (FaqSelectGroupText)

#### Type: text

**Description**: This setting specifies the text for the default option of a list box that is displayed while rendering an item based on the Intranet.FAQSection template. The list box allows selecting a specific FAQ-group from the list of available groups.





# 1.1.21 DomainPublicName - The hostname to use when generating URLs (e.g. 'Send to a friend') (DomainPublicName)

Type: text

**Description**: This setting specifies the hostname that is used while generating a link to a page of the 'Send to friend' service.

Front-end view:

Anders Demo have sent you this e-mail from localhost:
The title of the page: Sales in April
http:/iocalhostjHR/Ask-HR.aspx? contentlang=en Click to follow link See page here
Best regards
Intranet

## 1.1.22 ContentIsUnvailableInLanguage (ContentIsUnvailableInLanguage)

Type: text

**Description**: This setting specifies the message that is displayed if the user tries to view an item in unsupported language (e.g. the item does not have such language version).

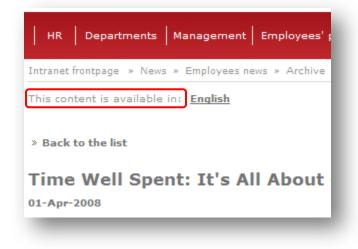


is content is ava	ilable in: English	📥 📇
is content is ava	indere internationalised	*0 0
	vailable in selected language.	

## 1.1.23 AvailableLanguagesText (AvailableLanguagesText)

Type: text

**Description**: This setting specifies the text that is displayed at the top of each page data section. **Front-end view**:



## 1.1.24 ContentIsProhibitedInLanguage (ContentIsProhibitedInLanguage)

Type: text

**Description**: This setting specifies the template for the message that is rendered instead of the page content if user tries to access an item in the language he/she has no read access to. Note that '{0}' sequence in the setting value will be replaced with the name of the corresponding language.

Sample value: You do not have read access to the selected language ({0}).



ontent is available in: Eng	ılish	
You do not have read acce	ess to the selected language (Danish)	

## 1.1.25 TopMenuIncludeTemplates (TopMenuIncludeTemplates)

Type: tree list

**Description**: This setting determines which items should be included in the site top menu. If an item under the Home item is based on a template from the list then that item will be included in the site top menu.



## 1.2 Update Index

The description of settings located in the Update index section of the Main Settings item.

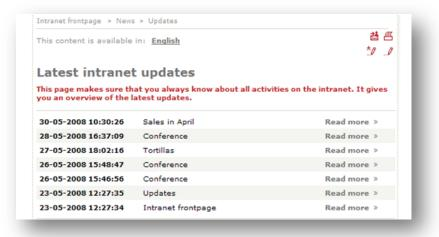
## **1.2.1** Number of days to show history for (UpdatedDays)

#### Type: text

**Description**: This setting determines the threshold (in days) for the editing history. The Updates page will only show items which were edited not longer than this number of days before. The setting affects the behavior of the Intranet UpdateList sublayout (in Norman Furniture demo site see *Intranet frontpage » News » Updates*). The update list will include items which match the Updated items - include templates setting.

If the value of the setting can't be parsed as integer then the default value '20' will be used.

#### Front-end view:



## 1.2.2 Updated items - include templates (UpdatedItemsIncludeTemplates)

Type: multilist

**Description**: Items based on templates specified in this setting will be included in the "update list" generated by the Intranet UpdateList sublayout (in Norman Furniture demo site see *Intranet frontpage » News » Updates*). For more information about the update list, see the "Number of days to show history for" setting.

## **1.2.3** Item where the UpdateList is placed (UpdateListLink)

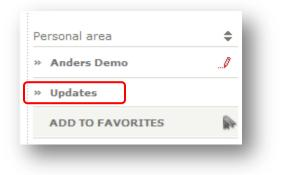
Type: tree

**Description**: This setting specifies the path to the item where the update list rendered. This path is rendered in the user personal area under the user name.

Sample value: /sitecore/content/Intranet/Home/News/Updates.

Sitecore® is a registered trademark. All other brand and product names are the property of their respective holders. The contents of this document are the property of Sitecore. Copyright © 2001-2009 Sitecore. All rights reserved.



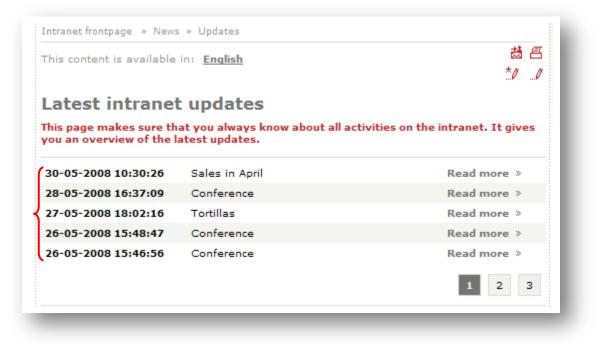


## 1.2.4 UpdateResultsPerPage (UpdateResultsPerPage)

#### Type: text

**Description**: This setting specifies the number of entries per page for site update service. If the value of the setting cannot be parsed as integer then the default value '25' will be used.

#### Front-end view:





## **1.3 Personal Context**

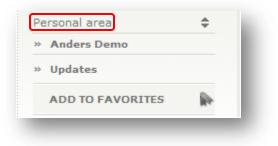
The description of settings located in the Personal context section of the Main Settings item.

## **1.3.1** Header (PersContextHeader)

Type: text

Description: This setting specifies the title for the site personal context section.

Front-end view:



## 1.3.2 Toggle visibility - help text (PersContextToggleHelpText)

Type: memo

**Description**: This setting specifies the text of a tooltip for the collapse/expand button of the site personal area.

Front-end view:

» abu2	"Hide / show personal area
» Updates	
ADD TO FAVORITES	<b>R</b>

## **1.3.3** Favorites header (PersContextFavoritesHeader)

Type: text

Description: This setting specifies the heading for the site favorites section.

Sitecore® is a registered trademark. All other brand and product names are the property of their respective holders. The contents of this document are the property of Sitecore. Copyright © 2001-2009 Sitecore. All rights reserved.



*	Anders Demo	
>>	Updates	
ſ	ADD TO FAVORITES	

## **1.3.4** Favorites add - help text (PersContextFavoritesAddHelpText)

Type: memo

**Description**: This setting specifies the text of a tooltip for Add New button of the site favorites section. **Front-end view**:

Alexander	1	
> Updates		
ADD TO FAVORITES	₩.	
Add the curre leasily next ti	ent page to your favorites, so t	hat you'll find it:

## 1.3.5 Favorites remove - help text (PersContextFavoritesRemoveHelpText)

### Type: memo

**Description**: This setting specifies the text of a tooltip for Remove From Favorites button for each entry of the site favorites section.



Personal area	<b></b>
» Alexander	1
» Updates	
ADD TO FAVORITES	
» Ask HR	0
	Click to remove from favorites

## **1.3.6 PersContextSetCanteen (PersContextSetCanteen)**

#### Type: text

**Description**: This setting specifies the link title that is used to set the current item (if it is based on the Intranet.Canteen template) as preferred canteen for the user profile.

#### Front-end view:

*	Set as my favorite canteen	Ś
*	Alexander	J
*	Updates	
	ADD TO FAVORITES	



## **1.4** Frontend Editing

The description of settings located in the Frontend editing section of the Main Settings item.

## **1.4.1** Form: Cancel button text (frontendeditingbuttoncancel)

Type: text

**Description**: This setting specifies the text for the Cancel button of Sitecore Intranet Portal front-end editor.

Front-end view:

HR Departments		Employees' place	Project rooms	Contact
tranet frontpage » HR »	Ask HR			
				English 💌
			Save Delete	Cancel
Data				
ītle				
Ask HR				

## **1.4.2** Form: Delete button text (frontendeditingbuttondelete)

Type: text

**Description**: This setting specifies the text for the Delete button of Sitecore Intranet Portal front-end editor.

Front-end view:

English  Save Delete Cancel
Save Delete Cancel

Sitecore® is a registered trademark. All other brand and product names are the property of their respective holders. The contents of this document are the property of Sitecore. Copyright © 2001-2009 Sitecore. All rights reserved.



## **1.4.3** Form: Save button text (frontendeditingbuttonsave)

#### Type: text

**Description**: This setting specifies the text for the Save button of Sitecore Intranet Portal front-end editor. **Front-end view**:

HR Departments Managemen	t   Employees' place   Project rooms   Contact
ntranet frontpage » HR » Ask HR	
	English 💌
	Save Delete Cancel
Data	
Title	
Ask HR	

## **1.4.4** Form: Confirm Delete message (frontendeditingconfirmdelete)

Type: text

**Description**: This setting specifies the text of a message that is displayed to a user when he/she is asked to confirm deletion of the current item version in Sitecore Intranet Portal front-end editor.

#### Front-end view:

Vindows Internet Explorer	×
Are you sure?	
OK Cancel	

## **1.4.5** Error: File not found (frontendeditingerrorfilenotfound)

#### Type: text

**Description**: This setting specifies the text of a message that is displayed in Sitecore Intranet Portal frontend editor while rendering edit control for a field of type 'internal link'. The message will be rendered only if the field refers to non-existing item.



ile	
/sitecore/media library/Norman Furniture/demospreadsheet_wrong File not found in Sitecore	2
	_

## **1.4.6** Frontend upload limit (frontendeditingfilesizelimit)

#### Type: text

**Description**: This setting specifies the maximal size of a file (in kilobytes) which can be uploaded to Sitecore Intranet Portal site using the Intranet Upload tool. If the value of the setting can't be parsed as integer or it is less than 1 then default value (5000000) is used.

## 1.4.7 Icon: Add new (frontendeditingiconaddnew)

#### Type: image

**Description**: This setting specifies a link to the image for Add New Item button on Sitecore Intranet Portal site. This button is rendered by the Intranet Main layout and Intranet FAQList rendering (for the items based on the Intranet.FAQSection template). The Add New Item button is rendered only if the user has Create access right to the current item and if the current item has at least one master assigned which is readable for the current user and has an 'Editor' layout assigned. Note that the setting is presented in the main settings item for backward compatibility and it is used only if the setting with the same name from the skin settings item is not set.

#### Back-end view:

<u>*</u> /		
e: 1 KB		





## 1.4.8 Icon: Edit (frontendeditingiconedit)

#### Type: image

**Description**: This setting specifies a link to the image for Edit Item button on Sitecore Intranet Portal site. The button is rendered by the Intranet Main layout and the Intranet FAQList rendering (for the items based on the Intranet.FAQSection template). The Edit Item button is rendered only if the user has Write access right to the current item and if the current item has the layout assigned to the 'Editor' device of the item. Note that the setting is presented in the main settings item for backward compatibility and it is used only if the setting with same name from the skin settings item is not set. The Search web part has its configuration item which contains the link to the web part configuration file. If in that file 'WebPart/CustomizationLink' node specified then Edit web part button will be rendered while rendering the Search web part.

#### Back-end view:

tranet/setting	s/pen_gir	
e: 83 bytes		





## **1.4.9** Path to public media folder (frontendeditingsavepath)

Type: text

**Description**: This setting specifies the path to an item under which all media items will be stored. This setting is used by the 'Intranet Upload' tool.

## **1.4.10** Header, datachanneling (frontendeditingdatachanneltext)

Type: text

**Description**: This setting specifies the heading of the Datachanneling control. This setting is used by the Intranet DataChannelControl sublayout (it is used to render items based on the Intranet.NewsArchive and Intranet.NewsSection templates) and by Sitecore Intranet Portal front-end editor if the user is editing his/her own profile.



Front-end view (Intranet DataChannelControl sublayout):

This content is available in: English		<b>さ</b> 日 シノ
Corporate news		
Here you will find all news about the con	npany in general.	
Mine	All	
Datachanneling		
Corporate		
Administration		
General		
Staff politics		
Canteen		
Hr		
Management		
Use	profile settings	
	•	

Front-end view (user is editing his/her own profile):

9 Data	channeling	
Cor	porate	
	Administration	
	General	
	Staff politics	
	Canteen	
	Hr	
	Management	

## 1.4.11 Icon, datachanneling (frontendeditingdatachannelicon)

### Type: icon

**Description**: This setting specifies the path to an icon that is rendered at the top of the data channeling section in Sitecore Intranet Portal front-end editor.



Datachanneling	
Corporate	
Administration	
General	
Staff politics	
Canteen	
Hr	
Management	
-	

## **1.4.12** Auto versioning enabled for (AutoVersioningEnabledFor)

Type: tree list

**Description**: If a user saves an item based on one of the templates specified in this setting using either SIP front-end editor or Page Editor then a new version of the item is created and all changes are saved to this new item version.

## 1.4.13 Message: validation error (frontendeditingValidationError)

Type: text

**Description**: This setting specifies the text of a message that is rendered on Sitecore Intranet Portal front-end editor if one or more fields are not filled out properly. The message is rendered after the user tries to save the current item.



			English 💌
		Sa	ve Cancel
<ul> <li>The page could not be a</li> <li>Date of Birth</li> </ul>	saved. One or more fie	lds are not filled out c	orrectly.
Data			-
Name			
Alexander	]		
Title			
Alexander	]		
Date of Birth			
The date you have entered entered value and select a 215		er a valid date (or clea	r the

## 1.4.14 Message: Required field error (frontendeditingRequiredFieldMsg)

### Type: text

**Description**: This setting specifies the text of a message that is rendered on Sitecore Intranet Portal front-end editor near the field that is marked as 'required' but does not meet validation rules. The message is rendered after the user tries to save the current item.

#### Front-end view:

	English 🛰
	Save
<ul> <li>A The page could not be saved. One or mo</li> <li>Name</li> </ul>	ore fields are not filled out correctly.
Data	-
Name	
Required field. Please enter a value.	



## 1.4.15 Error: Protected item (frontendeditingErrorProtectedItem)

#### Type: text

**Description**: This setting specifies the text of a message that is rendered on Sitecore Intranet Portal front-end editor if the current item is marked as 'protected' using Sitecore back-end editor.

#### Front-end view:

	English 💌
You cannot edit this item as it is protected.	
	Cancel

## 1.4.16 Error: User does not have write access to the current language (frontendeditingErrorAccess)

Type: text

**Description**: This setting specifies the text of a message that is rendered on Sitecore Intranet Portal front-end editor if the user does not have write access right to the language in which he/she is trying to edit the current item.

#### Front-end view:

ou cannot edit this item as you do not have write a age.	access to the current

## 1.4.17 Error: Locked item (frontendeditingErrorItemLocked)

#### Type: text

**Description**: This setting specifies the text of a message that is rendered on Sitecore Intranet Portal front-end editor if the current item was locked in Sitecore Content Editor. Note that '{0}' sequence in the setting value will be replaced with the name of the user who has locked the item in Sitecore Content Editor.



		English 💌
1 You cannot	dit this item because 'Admin' has	locked it.
		Cancel



## 1.5 Backend Editing

The description of settings located in the Backend editing section of the Main Settings item.

## **1.5.1** SetAuthorAutomatically (SetAuthorAutomatically)

Type: checkbox

**Description**: Select this checkbox and when a user creates a new item in the Content Editor the IntranetAddVersionEventHandler event handler of Sitecore Intranet Portal will find the user with the same login name in the 'extranet' domain and set him/her as an author of the item.



## 1.6 Data Channel

The description of settings located in the Data Channel section of the Main Settings item.

## **1.6.1** Disable the Data Channel Framework (dtdisabled)

Type: checkbox

**Description**: If this checkbox is selected then the Data Channel Framework becomes disabled in Sitecore Intranet Portal. If the checkbox is cleared then Data Channel Framework is enabled in Sitecore Intranet Portal. By default the Data Channel Framework is enabled.

Front-end view (the checkbox is cleared):

This content is available	i in : <u>English</u>		88 19 1
Corporate nev	VS		
Here you will find all new	ws about the company i	n general.	
Mine	1	All	
Employee of the mont	h		
01-May-2008			
-	vee of the month was a	member of the sales t	team!
Once again the employ			

Front-end view (the checkbox is selected):



## 1.6.2 'all groups' button text (dtcallgroups)

Type: text

Sitecore® is a registered trademark. All other brand and product names are the property of their respective holders. The contents of this document are the property of Sitecore. Copyright © 2001-2009 Sitecore. All rights reserved.



**Description**: This setting is used to specify the title for All Groups button of Sitecore Intranet Portal Data Channeling module.

#### Front-end view:



## 1.6.3 'My groups' button text (dtcmygroups)

#### Type: text

**Description**: This setting is used to specify the title for My Groups button of Sitecore Intranet Portal Data Channeling module

#### Front-end view:



### **1.6.4** Reset button text (dtcreset)

#### Type: text

**Description**: This setting is used to specify the title for Reset button of Sitecore Intranet Portal Data Channeling module



his content is available in: Englisl	<u>h</u>	<b>철</b> 음 신 기
orporate news		
ere you will find all news about the	e company in general.	
Mine	All	
Datachanneling		
Corporate		
General		
Staff polit	ics	
Canteen		
Hr		
Management		
	Use profile settings	

# 1.6.5 Tooltip text (dtctooltip)

### Type: text

**Description**: This setting specifies a tooltip text for Edit button of Sitecore Intranet Portal Data Channeling module

Intranet frontpage » News » Corporate	news	<b>さ</b> 名 */ /
Corporate news Here you will find all news about the	company in general.	
Mine	All	
	Edit my interests for this	list



## 1.7 News Options

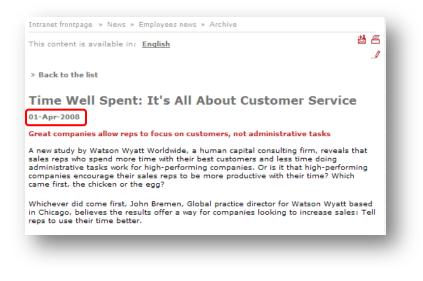
The description of settings located in the News options section of the Main Settings item.

## 1.7.1 Date Format (newsdateformat)

Type: text

**Description**: This setting is used to specify a single date format for site news. By default this setting is used while rendering items based on the Intranet.NewsItem template (Intranet NewsItem rendering).

### Front-end view:



# **1.7.2** Date format lists (newsdateformatlists)

Type: text

**Description**: This setting is used to specify a single date format for site news lists. By default this setting is used while rendering items based on the Intranet.NewsSection template (Intranet NewsList rendering) and site news front page (Intranet NewsFrontpage rendering).



This content is available	in: <u>Enqlish</u>		±0 _0
Mine		All	
	L		
Employee of the mont			
	n		
01-May-2008	" ree of the month was a π	ember of the sales to	eam!
01-May-2008 Once again the employ		ember of the sales to	eam!
Employee of the mont 01-May-2008 Once again the employ Read more » Sales in April		ember of the sales to	am!
01-May-2008 Once again the employ Read more » Sales in April		ember of the sales to	eam!
01-May-2008 Once again the employ Read more »	ree of the month was a m	ember of the sales te	am!

## **1.7.3** News frontpage: item count (newsfrontpageitemcount)

Type: text

**Description**: This setting specifies the number of the latest news that are rendered on site news front page (Intranet NewsFrontpage rendering). All other news will not be included in this list.



Intranet fron	tpage » News			
This conter	t is available in: <u>Eng</u>	lish		≝ ≞ *⁄ ./
News				
	ection serves all part employee can follow t.			
Mine			All	
Good bye	Richard Thomsen			Employees news
02-May-20	07			
After 20 ye and says s	ars in Norman Furnit: top.	ure, Richard Thor	msen has turned 60	
Read more	e »			
Time well	pent			Employees news
01-Apr-20	07			
Great com administra	panies allow reps to f tive tasks	ocus on custome	rs, not	
Read more	e »			
Antique fu	rniture			Corporate news
01-Nov-20	06			
furniture fo	drawers are among th or storage and, not su over the centuries. The	urprisingly, have ey're still among	been made in huge	
available a	nd inexpensive piece here are rare and exp		well.	



## 1.8 Author

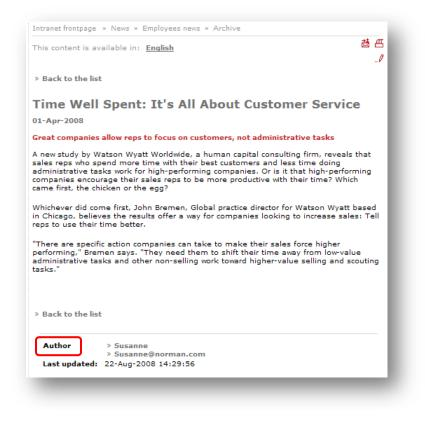
The description of settings located in the Author section of the Main Settings item.

## **1.8.1** Author (authorauthor)

### Type: text

**Description**: This setting specifies the text which is rendered as the title of article 'Author' section. By default this setting affects the Intranet Author rendering which is used by the Intranet Main layout. Note that the title of 'Author' section is rendered only if the current data item has the correct value in the 'authorauthor' field.

#### Front-end view:



## 1.8.2 Remarks (authorremarks)

#### Type: text

**Description**: This setting specifies the text which is rendered as the title of article 'Notes' section. By default this setting affects the Intranet Author rendering which is used by the Intranet Main layout. Note that the title of the 'Notes' section is rendered only if the current data item has the correct value in 'authornotes' field.

Sitecore® is a registered trademark. All other brand and product names are the property of their respective holders. The contents of this document are the property of Sitecore. Copyright © 2001-2009 Sitecore. All rights reserved.



Author	» Susanne » Susanne@norman.com
Last updated:	28-Nov-2008 10:43:04
Notes	This article is under construction

# **1.8.3 Updated (authorupdated)**

Type: text

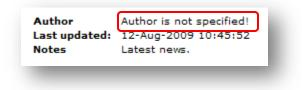
**Description**: This setting specifies the text that is rendered as the title of article 'Last updated' section. **Front-end view**:

Author	» Susanne » Susanne@norman.com
Last updated:	28-Nov-2008 10:43:04
Notes	This article is under construction

## **1.8.4** Message: Author is not specified (authorNotSpecified)

Type: text

**Description**: This setting specifies the text that is rendered as the title of article 'Author' section in the Page Editor mode, when the author is not specified.





## 1.9 List Options

The description of settings located in the List options section of the Main Settings item.

## **1.9.1** Header, date of birth (dlheaderbirthdate)

### Type: text

**Description**: This setting specifies the text that is rendered as the title of user's profile 'birth date' section. By default this setting affects the Intranet Employee rendering (which is assigned to the Intranet.UserProfile template). Note that the title is rendered only if the current profile has the 'birthdate' field correctly filled in.

#### Front-end view:



# 1.9.2 Header, cell phone (dlheadercell)

#### Type: text

**Description**: This setting specifies the text that is rendered as the title of user's profile 'cell phone number' section. By default this setting affects the Intranet Employee rendering (which is assigned to the Intranet.UserProfile template). Note that the title is rendered only if the current profile has the 'cell' field correctly filled in.



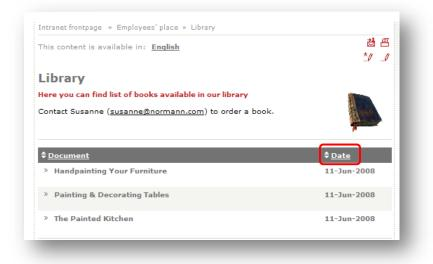
	0
Department » Research and develoment	0
Telephone no. +45 33 22 22 11	
Cell +45 33 33 33 33	2
E-mail » ad@norman.com Birthdate 28-May-1980	1×

## 1.9.3 Header, date (dlheaderdate)

### Type: text

**Description**: This setting specifies the text that is rendered as a 'date' column title of the table which contains entries list. It affects the Intranet DocumentList and the Intranet DownloadList sublayouts.

#### Front-end view (Intranet DocumentList sublayout):





Front-end view (Intranet DownloadList sublayout):

his co	ontent is available in: <u>English</u>		₫ 岳 ^/ _/
Poli	cy and Procedures Mai	nuals	
lere y urnitu	ou will find all reports about the corpo ure.	orate policies and p	roceedures for Norman
€ <u>Doc</u>	ument	≑ <u>Түре</u>	Date
1 1	Emergency Escape Proceedures	<b>::</b>	10-Apr-2008
9 1	Customer Support Policies	<b>:</b>	10-Apr-2008
1 1	Ethics and Standards Policies	<b>::</b>	10-Apr-2008
1 1	Total Quality Management Policies	<b>::</b>	10-Apr-2008
9 J	Onsite Accident Reporting Policy and Proceedures	<b>::</b>	10-Apr-2008

## **1.9.4** Header, department (dlheaderdepartment)

### Type: text

**Description**: This setting specifies the text that is rendered as the title of user's profile 'department' section. By default this setting affects the Intranet Employee rendering (which is assigned to the Intranet.UserProfile template). Note that the title is rendered only if the current profile has the 'department' field correctly filled in.

### Front-end view:



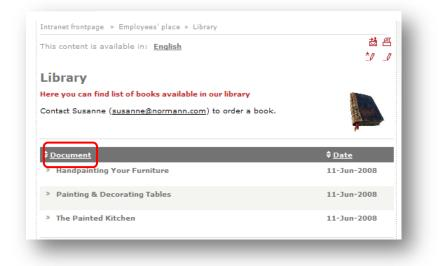


## 1.9.5 Header, document (dlheaderdocument)

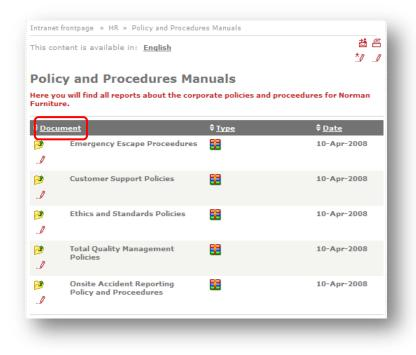
### Type: text

**Description**: This setting specifies the text that is rendered as a 'document' column title of the table which contains entries list. It affects the Intranet DocumentList and Intranet DownloadList sublayouts.

Front-end view (Intranet DocumentList sublayout):



Front-end view (Intranet DownloadList sublayout):



# 1.9.6 Header, e-mail (dlheaderemail)

Type: text



**Description**: This setting specifies the text that is rendered as the title of user's profile 'e-mail' section or as the label of 'e-mail' field of site phonebook service. By default this setting affects the Intranet Employee rendering (which is assigned to the Intranet.UserProfile template) and the Intranet PhoneBook sublayout (which is assigned to an item which represents site phonebook service). Note that the Intranet Employee rendering renders the e-mail title only if the current profile has the 'email' field correctly filled in.

Front-end view (Intranet Employee rendering):



Front-end view (Intranet PhoneBook' sublayout):

nis content is av	railable in: English
Emplo	oyee database
Search and you s company	hall find! Use the phone book to find any employee within the
you have know at	' function to find the person you are looking for. Type the information bout the employee and, push the SEARCH button, and you will see a ses that matches your search criteria.
Name	
Name Title	
Title	
Title Telephone no.	
Title Telephone no. Local no.	

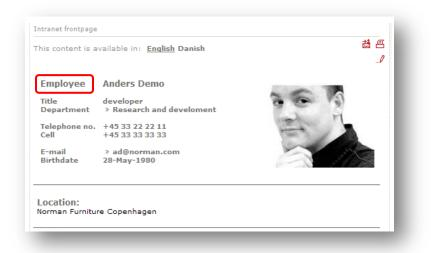


## **1.9.7** Header, employee (dlheaderemployee)

### Type: text

**Description**: This setting specifies the text that is rendered as the title of user's profile 'employee' section or as the column header for the phonebook service search results list or as the title of department's employees list. By default this setting affects the Intranet Employee rendering (which is assigned to the Intranet.UserProfile template), the Intranet PhoneBook sublayout (which is assigned to an item which represents site phonebook service) and the Intranet EmployeeList sublayout (which is assigned to the Intranet.Department template). Note that the Intranet Employee rendering renders the employee title only if the current profile has the 'name' field correctly filled in.

### Front-end view (Intranet Employee rendering):



### Front-end view (Intranet PhoneBook sublayout):

Employee	€ <u>Location</u>
Anders Demo	Copenhagen
developer	
+45 33 22 22 11	
+45 33 33 33 33	
ad@norman.com	



### Front-end view (Intranet EmployeeList sublayout):

his content is available in: <u>English</u>	a 🗄 🗄
Research and develoment	
Employee	Location
» Anders Demo	Copenhagen
+45 33 22 22 11	
+45 33 33 33 33	
ad@norman.com	

## **1.9.8** Header, initials (dlheaderinitials)

#### Type: text

**Description**: This setting specifies the text that is rendered as the title of 'initials' field of site phonebook service. By default this setting affects the Intranet PhoneBook sublayout (which is assigned to an item which represents site phonebook service).

#### Front-end view:

Emple	oyee dat	tabase			A
Search and you s company	hall find! Use the	phone book to	find any emp	oloyee withir	the
you have know a	' function to find t bout the employe	e and, push th	e SEARCH bu		
list of all employ	ees that matches	your search cri	teria.		
Name					
Name Title					
Title					
Title Telephone no.					



## 1.9.9 Header, local number (dlheaderlocal)

### Type: text

**Description**: This setting specifies the text that is rendered as the title of user's profile 'local phone number' section or as the title of 'local phone number' field of site phonebook service. By default this setting affects the Intranet Employee rendering (which is assigned to the Intranet.UserProfile template) and the Intranet PhoneBook sublayout (which is assigned to an item which represents site phonebook service). Note that the Intranet Employee rendering renders the 'local phone number' title only if the current profile has the 'local' field correctly filled in.

### Front-end view (Intranet Employee rendering):



### Front-end view (Intranet PhoneBook sublayout):

This content is av	railable in: <u>English</u>			₫ £ _/
Emple	oyee data	base		7
Search and you s company	hall find! Use the pho	one book to find any er	nployee within the	
you have know a		person you are looking nd, push the SEARCH b ir search criteria.		
Name				
Title				
Telephone no.				
Local no.				
E-mail				
E-mail Initials				



## 1.9.10 Header, location (dlheaderlocation)

### Type: text

**Description**: This setting specifies the text that is rendered as the title of user's profile 'location' section or as the column title of the phonebook service search results list or as the title of the department's employees list. By default this setting affects the Intranet Employee rendering (which is assigned to the Intranet.UserProfile template), the Intranet PhoneBook sublayout (which is assigned to an item which represents site phonebook service) and the Intranet EmployeeList sublayout (which is assigned to the Intranet.Department template). Note that the Intranet Employee rendering renders the 'location' title only if the current profile has the 'location' field correctly filled in.

#### Front-end view (Intranet Employee rendering):

nis content is a	vailable in: English Danish	<u>م</u> ا
Employee	Anders Demo	
Title Department	developer » Research and develoment	0
Telephone no. Cell	+45 33 22 22 11 +45 33 33 33 33 33	-
E-mail Birthdate	» ad@norman.com 28-May-1980	1/15
ocation:	e Copenhagen	

### Front-end view (Intranet PhoneBook sublayout):

Anders Demo	Copenhagen
+45 33 22 22 11	
+45 33 33 33 33	
ad@norman.com	



### Front-end view (Intranet EmployeeList sublayout):

his content is available in: English	<b>#</b> #
Research and develoment	
Employee	Location
» Anders Demo	Copenhagen
+45 33 22 22 11	
+45 33 33 33 33	
ad@norman.com	

## **1.9.11** Header, name (dlheadername)

#### Type: text

**Description**: This setting specifies the text that is rendered as the title of the 'name' field of site phonebook service. By default this setting affects the Intranet PhoneBook sublayout (which is assigned to an item which represents site phonebook service).

#### Front-end view:

This contant is su	vailable in: English 📩 🖄
rnis content is av	vanable in: <u>English</u>
Emplo	oyee database
Search and you s company	hall find! Use the phone book to find any employee within the
you have know at	' function to find the person you are looking for. Type the information bout the employee and, push the SEARCH button, and you will see a ees that matches your search criteria.
Name	
Title	
Name Title Telephone no. Local no.	
Title Telephone no.	
Title Telephone no. Local no.	

## **1.9.12** Header, telephone (dlheaderphone)

Type: text



**Description**: This setting specifies the text that is rendered as the title of user's profile 'phone number' section or as the title of the 'phone number' field of site phonebook service. By default this setting affects the Intranet Employee rendering (which is assigned to the Intranet.UserProfile template) and the Intranet PhoneBook sublayout (which is assigned to an item which represents site phonebook service). Note that the Intranet Employee rendering renders the 'phone number' title only if the current profile has the 'phone' field correctly filled in.

Front-end view (Intranet Employee rendering):



Front-end view (Intranet PhoneBook sublayout):

This content is av	ailable in: <u>English</u>	1		ä ≞ /
Emplo	oyee dat	abase		A
earch and you sl	all find! Use the p	hone book to find	any employee wit	hin the
ou have know at	out the employee	e person you are l and, push the SEA our search criteria.	RCH button, and	
Name				
Title				
Telephone no.				
Local no.				
E-mail				
Initials				



## 1.9.13 Header, 'refers to' (dlheaderrefersto)

### Type: text

**Description**: This setting specifies the text that is rendered as the title of user's profile 'refers to' section. By default this setting affects the Intranet Employee rendering (which is assigned to the Intranet.UserProfile template). Note that the title is rendered only if the current profile has the 'jobrefersto' field correctly filled in.

#### Front-end view:



## **1.9.14** Header, title (dlheadertitle)

#### Type: text

**Description**: This setting specifies the text that is rendered as the title of user's profile 'title' section or as the title of the 'title' field of site phonebook service. By default this setting affects the Intranet Employee rendering (which is assigned to the Intranet.UserProfile template) and the Intranet PhoneBook sublayout (which is assigned to an item which represents site phonebook service). Note that the Intranet Employee rendering renders the 'title' title only if the current profile has the 'title' field correctly filled in.

#### Front-end view (Intranet Employee rendering):





### Front-end view (Intranet PhoneBook sublayout):

	vailable in: English	
Emple	oyee database	0
earch and you s ompany	hall find! Use the phone book to find any employee withi	n the
ou have know a	' function to find the person you are looking for. Type the bout the employee and, push the SEARCH button, and yo ees that matches your search criteria.	
Name		
Title		
Telephone no.		
Local no.		
Local no.		
E-mail		

## 1.9.15 Header, type (dlheadertype)

#### Type: text

**Description**: This setting specifies the text that is rendered as the 'document' column title of the table which contains entries list. It affects the Intranet DownloadList sublayout.



'his co	ntent is available in: English		<b>さ</b> 名 シノ
Poli	cy and Procedures Ma	nuals	
lere y urnitu	ou will find all reports about the corpore.	orate policies and p	proceedures for Norman
‡ <u>Doc</u>	<u>ument</u>	≑ <u>Түре</u>	\$ <u>Date</u>
2	Emergency Escape Proceedures		10-Apr-2008
1 1	Customer Support Policies	<b>:</b>	10-Apr-2008
1 1	Ethics and Standards Policies	<b>::</b>	10-Apr-2008
1 1	Total Quality Management Policies	<b>:</b>	10-Apr-2008
9 1	Onsite Accident Reporting Policy and Proceedures	<b>::</b>	10-Apr-2008

# 1.9.16 Header, weblog link (dlheaderweblog)

### Type: text

**Description**: This setting specifies the text that is rendered as the title of user's profile 'personal weblog' section. By default this setting affects the Intranet Employee rendering (which is assigned to the Intranet.UserProfile template). Note that the title is rendered only if the current profile has at least one child item based on the 'intranet.personalweblog.root' template and this item must have the 'title' field filled in.

#### Front-end view:





## 1.9.17 Paging size (dlpagingsize)

### Type: text

**Description**: This setting specifies the number of entries in list which will be displayed on the page. This setting affects the 'Intranet DocumentList' (assigned to the 'Intranet.DocumentListPaged' template), Intranet DownloadList (assigned to the Intranet.Downloadlist template), Intranet EmployeeList (assigned to the Intranet.Department template), Intranet Forum (assigned to the Intranet.Forum template), Intranet NewsArchive (assigned to the Intranet.NewsArchive template), Intranet PhoneBook (assigned to the Intranet Tagwall (assigned to the Intranet.Tagwall template) sublayouts.

### Front-end view (Intranet DocumentList sublayout):

e <mark>re you can find list of books available in our li</mark> ontact Susanne ( <u>susanne@normann.com</u> ) to o	
1 <u>2</u>	
≑ <u>Document</u>	\$ <u>Date</u>
» Handpainting Your Furniture	11-Jun-2008
» Painting & Decorating Tables	11-Jun-2008
1 <u>2</u>	

Front-end view (Intranet DownloadList sublayout):

ture.		
	1 <u>2 3</u>	
<u>cument</u>	\$ <u>Түре</u>	\$ <u>Date</u>
Emergency Escape Procee	dures	10-Apr-2008
Customer Support Policies	8	10-Apr-2008



## Front-end view (Intranet Forum sublayout):

		1 <u>2</u>		
Headline	€ <u>Author</u>		€ <u>Date</u>	€ <u>Answers</u>
» Financial Figures			23-03-2007 19:26:45	1
» Presentation			23-03-2007 19:26:45	0
		12		



## 1.10 Send Page

The description of settings located in the Send page section of the Main Settings item.

## 1.10.1 Close window text (sendpage\_closewindowtext)

Type: text

**Description**: The setting specifies the text that will be used as an inscription for the 'Close window' link. By default this setting affects the behavior of the 'SendPage' layout only.

🥖 Sitecore In	tranet - Windows Internet Explorer 📃 🗖 🔀
	lds and click "Send". An email wil be sent automatically address you typed, containing a link to the current
From To Message	Anders Demo
	Send



# 1.10.2 Headline (sendpage\_headline)

### Type: text

**Description**: The setting specifies the text that will be used as a title of the 'send page' service. By default this setting affects the behavior of the 'SendPage' layout only.

#### Front-end view:

Send to frie		Close window
Fill in the fi	ng Ids and click "Send". An email wil laddress you typed, containing a l	
From	Anders Demo	
То		
Message		
	Send	

# 1.10.3 Body (sendpage\_body)

Type: rich text

**Description**: The setting specifies the text that will be used as the description of the 'send page' service. By default this setting affects the behavior of the 'SendPage' layout only.

🤶 Sitecore Ir	stranet - Windows Internet Explorer 📃 🗖 🔀
Send to frie	Close window
Fill in the fie	no alds and click "Send". An email vil be sent automatically laddress you typed, containing a link to the current
From	Anders Demo
То	
Message	
	Send



# 1.10.4 Prefix - from (sendpage\_prefixfrom)

### Type: text

**Description**: The setting specifies the text that will be used as the label for the 'from' field of the 'send page' service. By default this setting affects the behavior of the 'SendPage' layout only.

#### Front-end view:

Send to frie	Close window
Fill in the fi	no elds and click "Send". An email wil be sent automatically laddress you typed, containing a link to the current
page.	address you typed, containing a link to the current
From	Anders Demo
То	
Message	
	Send
	Cond

## 1.10.5 Prefix - to (sendpage\_prefixto)

### Type: text

**Description**: The setting specifies the text that will be used as a label for the 'To' field of the 'send page' service. By default this setting affects the behavior of 'the SendPage' layout only.

	. Close window
	end ields and click "Send". An email wil be sent automatically iladdress you typed, containing a link to the current
From	Anders Demo
То	
Message	
	Send



# 1.10.6 **Prefix - message (sendpage\_prefixmessage)**

### Type: text

**Description**: The setting specifies the text that will be used as a label for the 'message' field of 'the send page' service. By default this setting affects behavior of the 'SendPage' layout only.

#### Front-end view:

Close window Send to friend Fill in the fields and click "Send". An email wil be sent automatically to the emailaddress you typed, containing a link to the current page. From Anders Demo To Message Send	🧯 Sitecore Int	ranet - Windows Internet Explorer 📃 🗖 🔀
	Fill in the fiel to the emails page. From To	Id ds and click "Send". An email wil be sent automatically address you typed, containing a link to the current Anders Demo

## 1.10.7 Submit button text (sendpage\_submitbuttontext)

### Type: text

**Description**: The setting specifies the inscription for the 'send' button of the 'send page' service. By default this setting affects behavior of the 'SendPage' layout only.

Close window
s and click "Send". An email wil be sent automatically ddress you typed, containing a link to the current
Anders Demo
Send



## 1.10.8 Body - sent (sendpage\_bodysent)

### Type: rich text

**Description**: The setting specifies the text that will be used as a message on the 'send page' service if a message was sent successfully. By default this setting affects behavior of the 'SendPage' layout only.

### Front-end view:

🥔 Sitecore Intranet - Windows Internet Explorer	_ 🗆 🔀
The mail was sent succesfully Send a new mail	Close window

## 1.10.9 Body - error sending e-mail (sendpage\_errortext)

Type: rich text

**Description**: The setting specifies the text that will be used as a message on the 'send page' service if a message was not sent successfully. By default this setting affects behavior of the 'SendPage' layout only.

An error occured when trying to send the mail. Back	
	se window



## **1.10.10** Send new link text (sendpage\_sendnewlinktext)

### Type: text

**Description**: The setting specifies the text that will be used as an inscription for the 'send new mail' link if a message was sent successfully. By default this setting affects behavior of the 'SendPage' layout only.

### Front-end view:

Sitecore Intranet - Windows Internet Explorer The mail was sent succesfully Send a new mail	Lose window

## 1.10.11 SMTP server (sendpage\_smtpserver)

Type: text

**Description**: The setting specifies the name of the SMTP server that will be used by the 'send page' service to send a message. This setting affects the site blog's 'vacation signup' service and the 'send page' service.

## 1.10.12 Mail body html (sendpage\_mailbodyhtml)

Type: rich text

**Description**: The setting specifies a template for the HTML mail message which will be sent by the 'send page' service.

You can put the '\$...\$' markers and they will be replaced with specific values. See the list of possible markers and corresponding substitutions in the table below.

Marker	Substitution
\$formfrom\$	The name of a user who sends the letter.
\$hostname\$	The hostname of the current site.
\$title\$	The value of the 'title' field of the item that represents the page where the 'Send Page' service was triggered.
\$formmessage\$	The text a user typed in the 'message' field of the 'send page' service page.



Marker	Substitution
\$link\$	A link to the item which represents the page where the 'Send Page' service was triggered. The text of the link is the value of the 'sendpage_maillinktext' field of the Main Settings item.
\$form <controlid>\$</controlid>	The value of the control with " <controlid>" id on the 'send page' service page. For example: on the 'send page' service page there is the following control: <asp:textbox id="toAddress" runat="server"></asp:textbox> It represents the 'To' field of the 'send page' service. If you put a '\$formtoAddress\$' string in this setting's value then it will be replaced with a value that a user entered in the 'To' field of the 'send page' service.</controlid>

#### Note

If the value of the 'sendpage\_mailbodyhtml' field is not empty the mail body will have an HTML part. If the value of the 'sendpage\_mailbodytext' field is not empty the mail body will have a plain text part as well. Usually, your mail client will display e-mail in html format and it will display e-mail in text format if the e-mail was sent in text format only.

#### Sample back-end field view:





Sample view of a message sent:

Anders Demo have sent you this e-mail from localhost:	
The title of the page: Sales in April	
test http://examplehost/News/Sales-news/ Sales-in-April.aspx?contentlang=en Click to follow link See page here	
Best regards	
Intranet	_

## 1.10.13 Mail body text (sendpage\_mailbodytext)

#### Type: memo

**Description**: The setting specifies a template for the text mail message that will be sent by the 'send page' service.

You can specify the '\$...\$' markers and they will be replaced with specific values. See the list of possible markers and the corresponding substitutions in the description of the 'sendpage\_mailbodyhtml' setting above.

#### Note

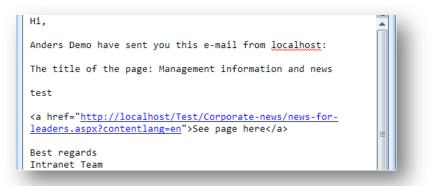
If the value of 'sendpage\_mailbodyhtml' field is not empty the mail body will have html part. If the value of 'sendpage\_mailbodytext' field is not empty the mail body will have plain text part as well. Usually your mail client will display e-mail in html format and it will display e-mail in text format if the e-mail was sent in text format only.

#### Sample back-end field view:

D Mail body text:
<pre>\$formfrom\$ have sent you this e-mail from \$hostname\$:</pre>
The title of the page: <b>\$</b> title <b>\$</b>
<pre>\$formmessage\$</pre>
<pre>\$link\$</pre>
Best regards Intranet Team



### Sample view of a message sent:



## 1.10.14 Mail link text (sendpage\_maillinktext)

### Type: text

**Description**: The setting specifies a text for the link to a page that will be included into a letter sent by the 'send page' service. The text will be used as an inscription for the link which will be inserted instead of the '\$link\$' marker of the mail template (see description of the 'sendpage\_mailbodyhtml' and the 'sendpage\_mailbodytext' fields).

## 1.10.15 Mail sender address (sendpage\_mailsenderaddress)

### Type: text

**Description**: The setting specifies address of an e-mail sender. This setting is used by the 'send page' service and the 'vacation house' service (if an item for the vacation house does not have a value specified in the 'mailsenderaddress' field).

## **1.10.16** Mail sender name (sendpage\_mailsendername)

#### Type: text

**Description**: The setting specifies address name of an e-mail sender. This setting is used by the 'send page' service and the 'vacation house' service (if an item for the vacation house does not have a value specified in the 'mailsendername' field).

## 1.10.17 Mail subject (sendpage\_mailsubject)

#### Type: text

**Description**: The setting specifies the subject of an e-mail. This setting is used by the 'send page' service only.



## 1.11 Forum

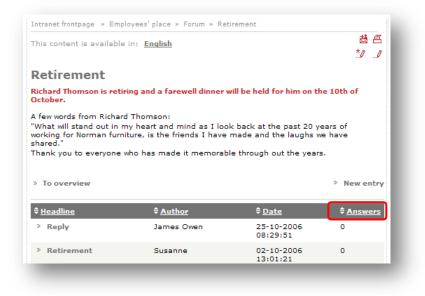
The description of settings located in the Forum section of the Main Settings item.

## 1.11.1 Answers text (forumanswers)

### Type: text

Description: The setting specifies a title for the 'answers count' column of the forum entries table.

#### Front-end view:



# 1.11.2 Author text (forumauthor)

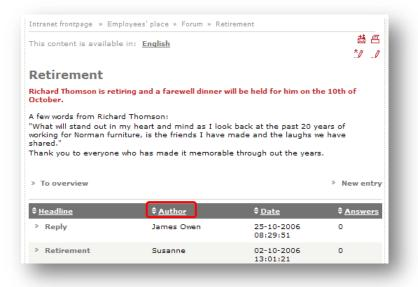
#### Type: text

Description: The setting specifies:

- 1. a title for the 'author' column of the forum entries table ('Intranet Forum' sublayout assigned to 'Intranet.Forum' template)
- 2. and a title for the 'author' information of forum items ('Intranet Forum' rendering assigned to 'Intranet.ForumItem' template)



1. a title for the 'author' column of the forum entries table



### 2. a title for the 'author' information of forum items

Intranet frontpage » Employees' plac	e » Forum » Ref	tirement
This content is available in: Englis	<u>h</u>	월 등 1/
Retirement		
Richard Thomson is retiring and a f October.	arewell dinner v	will be held for him on the 10th of
A few words from Richard Thomson "What will stand out in my heart ar working for Norman furniture, is the shared." Thank you to everyone who has m	nd mind as I loo a friends I have	made and the laughs we have
» To overview		» Answer
Author: Susanne Email: Susanne@norman.com		Date: 02-Oct-2006 13:01:21
<b>Retirement</b> Congratulations again, A quick qu	iestion, do we n	eed to bring anything to the dinner?
Headline	Author	Date
Retirement	Susanne	02-Oct-2006 13:01:21
-		



# **1.11.3** Button - new debate text (forumbuttonnewdebate)

### Type: text

**Description**: The setting specifies an inscription for the 'add new blog item' link. The link is rendered by the 'Intranet Forum' sublayout (assigned to the 'Intranet.Forum' template).

#### Front-end view:

Intranet frontpage » Empl	oyees' place » Forum » Ret	irement	
This content is available	in: English		出日 た/ ノ
Retirement			
Richard Thomson is retir October.	ing and a farewell dinner v	vill be held for him on th	e 10th of
working for Norman furni shared."	d Thomson: ny heart and mind as I loo iture, is the friends I have who has made it memorab	made and the laughs w	e have
» To overview			» New entry
≑ <u>Headline</u>	€ <u>Author</u>	€ <u>Date</u>	\$ <u>Answers</u>
» Reply	James Owen	25-10-2006 08:29:51	0
» Retirement	Susanne	02-10-2006 13:01:21	0



## **1.11.4 Button - reply text (forumbuttonreply)**

### Type: text

**Description**: The setting specifies an inscription for the 'reply on forum entry' link. The link is rendered by the 'Intranet Forum' rendering (assigned to the 'Intranet.ForumItem' template).

#### Front-end view:

Intranet frontpage » Employee	is prace - Forum - Reciremen	·· 熱 馬
This content is available in:	English	
Retirement		
Richard Thomson is retiring a October.	and a farewell dinner will be	held for him on the 10th of
A few words from Richard Th "What will stand out in my h working for Norman furniture shared." Thank you to everyone who l	eart and mind as I look back , is the friends I have made	and the laughs we have
» To overview		» Answer
Author: Susanne Email: Susanne@norman.co	m	Date: 02-Oct-2006 13:01:21
<b>Retirement</b> Congratulations again, A qu	uick question, do we need to	bring anything to the dinner?
Headline	Author	Date
Retirement	Susanne	02-Oct-2006 13:01:21

## 1.11.5 Button - to overview text (forumbuttontooverview)

### Type: text

Description: The setting specifies:

- 1) an inscription for the 'back to overview' link on the forum page (the 'Intranet Forum' sublayout assigned to the 'Intranet.Forum' template)
- 2) on the forum item page (the 'Intranet Forum' rendering assigned to the 'Intranet.ForumItem' template)



An inscription for the 'back to overview' link on the forum page



## 1.11.6 Created text (forumcreated)

Type: text

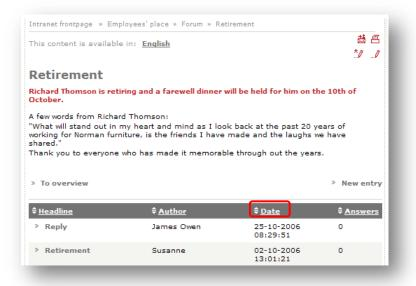
Description: The setting specifies:

- 1) a title for the 'date' column of the forum entries table (the 'Intranet Forum' sublayout assigned to the 'Intranet.Forum' template)
- 2) a title for the 'date' information of forum items (the 'Intranet Forum' rendering assigned to the 'Intranet.ForumItem' template)



#### Front-end view:

1) a title for the 'date' column of the forum entries table



#### 2) a title for the 'date' information of forum items

This content is available in: English  Retirement  Richard Thomson is retiring and a farewell dinner will be held October.  A few words from Richard Thomson: "What will stand out in my heart and mind as I look back at t working for Norman furniture, is the friends I have made and shared." Thank you to everyone who has made it memorable through  > To overview  Author: Susanne Email: Susanne@norman.com Retirement Congratulations again, A quick question, do we need to brin	ne past 20 years of
Richard Thomson is retiring and a farewell dinner will be held October. A few words from Richard Thomson: "What will stand out in my heart and mind as I look back at the working for Norman furniture, is the friends I have made and shared." Thank you to everyone who has made it memorable through > To overview Author: Susanne Email: Susanne@norman.com Retirement	ne past 20 years of
October. A few words from Richard Thomson: "What will stand out in my heart and mind as I look back at t working for Norman furniture, is the friends I have made and shared." Thank you to everyone who has made it memorable through » To overview Author: Susanne Email: Susanne@norman.com Retirement	ne past 20 years of
"What will stand out in my heart and mind as I look back at t working for Norman furniture, is the friends I have made and shared." Thank you to everyone who has made it memorable through > To overview Author: Susanne Email: Susanne@norman.com Retirement	
Author: Susanne Email: Susanne@norman.com Retirement	out the years.
Email: Susanne@norman.com	» Answer
	Date: 02-Oct-2006 13:01:21
	anything to the dinner?
Headline Author	
Retirement Susanne	Date



### 1.11.7 Title text (forumtitle)

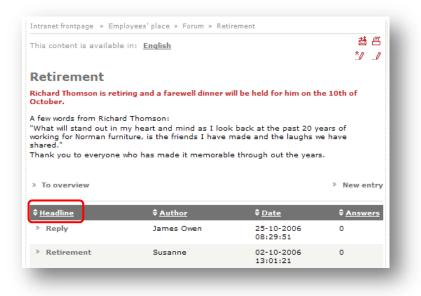
#### Type: text

Description: The setting specifies:

- 1) a title for the 'forum title' column of the forum entries table (the 'Intranet Forum' sublayout assigned to the 'Intranet.Forum' template)
- 2) a title for the 'forum title' information of forum items (the 'Intranet Forum' rendering assigned to the 'Intranet.ForumItem' template)

#### Front-end view:

1) a title for the 'forum title' column of the forum entries table





2) a title for the 'forum title' information of forum items

Intranet frontpage 👒 Employees' place	e » Forum » Retirement	
This content is available in: Englis	<u>h</u>	<b>철 문</b> 신 <i>1</i> /
Retirement		
Richard Thomson is retiring and a f October.	arewell dinner will be he	ld for him on the 10th of
A few words from Richard Thomson "What will stand out in my heart an working for Norman furniture, is the shared."	d mind as I look back a friends I have made ar	nd the laughs we have
Thank you to everyone who has ma	ide it memorable throug	h out the years.
» To overview		» Answer
Author: Susanne Email: Susanne@norman.com		Date: 02-Oct-2006 13:01:21
<b>Retirement</b> Congratulations again, A quick qu	estion, do we need to br	ing anything to the dinner?
Headline	Author	Date
Retirement	Susanne	02-Oct-2006 13:01:21



### 1.12 Marketplace

The description of settings located in the Marketplace section of the Main Settings item.

### 1.12.1 Created by text (MarketPlaceCreated)

#### Type: text

**Description**: The setting specifies text for the header of the 'created by' information of the tag wall item.

#### Front-end view:

Intranet frontpage » Employees' place	
This content is available in: English	<b>送</b> 岳 */ _/
Message board	
Tell a joke for all, rent a motorbike or messageboard!	leave an important message. This is the
To leave a message on the board, yo your message and remember to save	u have to choose the pen with a little star. Write !
Title Joke	
Created by: » - delivered by James Jantzen, Produ	Created: 29-Sep-2006 11:13:03
_	



## 1.12.2 Created Date text (MarketPlaceCreatedDate)

#### Type: text

**Description**: The setting specifies text for the header of the 'created date' information of the tag wall item. **Front-end view**:



## 1.12.3 Delete text (MarketPlaceDelete)

#### Type: text

**Description**: The setting specifies inscription for the 'delete entry' link for the tag wall (message board) item. Note that the link will be rendered for a message on the message board only if it has been created by the current user.

#### Front-end view:

his conter	nt is available in: <u>English</u>	₫ £
		ŽØ
Me	essage board	
	for all, rent a motorbike or leave a	an important message. This is the
	there	
-		
		to choose the pen with a little star. Write
o leave a	message on the board, you have	to choose the pen with a little star. Write
o leave a	message on the board, you have	to choose the pen with a little star. Write
o leave a our messa	message on the board, you have	to choose the pen with a little star. Write
o leave a our messa Title Head	message on the board, you have age and remember to save!	to choose the pen with a little star. Write Created: 26-Nov-2008 12:35:06
o leave a our messa Title Head Created I	message on the board, you have age and remember to save! dphones lost! by: » Anders Demo	
o leave a our messa Title Head Created I	message on the board, you have age and remember to save! dphones lost!	

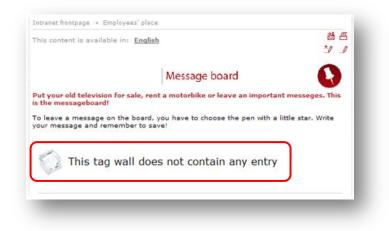


### 1.12.4 MarketPlaceNoResultsText

#### Type: rich text

**Description**: The setting specifies content which will be rendered by the 'Intranet Tagwall' sublayout (assigned to the 'Intranet.Tagwall' template) if the current tag wall (message board) does not contain any entry.

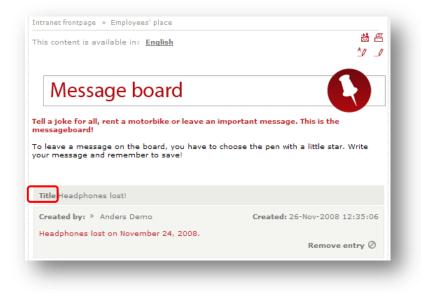
#### Front-end view:



## 1.12.5 Title text (MarketPlaceTitle)

#### Type: text

**Description**: The setting specifies text for the header of the 'title' information of the message board item. **Front-end view**:





## 1.13 Vacation Signup

The description of settings located in the Vacation Signup section of the Main Settings item.

### 1.13.1 ErrorMessageEmail

#### Type: text

**Description**: The setting specifies a message for ASP.NET validators which are assigned to the 'e-mail' text box of the 'vacation signup' service form. This setting affects the behavior of the 'Intranet Vacationhouse' sublayout (assigned to the 'Intranet.Vacationhouse' template).

#### Front-end view:

intranet frontpage		
This content is available in:	English	凿岳 *∕
Vacation Signup		
1. Write Name, email and ph	ione number	
2. Add favorite week and also	o your second and third favorite	
/ou will get an answer immed	diately!	
The vacation houses may NO	)T be handed over to other persons!	
Name	Anders Demo	
Position and department	Research and develoment	
E-mail	*	
Phone	+45 33 22 22 11	
Name of the house	Preferred week Alternative	
Florida	21 💌 23 💌 22 💌	
Remeber to fill in vali	d email	Apply



## 1.13.2 ErrorMessageName

#### Type: text

**Description**: The setting specifies a message for ASP.NET validators which are assigned to the 'name' text box of the 'vacation signup' service form. This setting affects the behavior of the 'Intranet Vacationhouse' sublayout (assigned to 'Intranet.Vacationhouse' template).

#### Front-end view:

Intranet frontpage		
This content is available in: En	qlish	₫ £ *⁄
Vacation Signup		
1. Write Name, email and phone	e number	
2. Add favorite week and also ye	our second and third favorite	
You will get an answer immediat	tely!	
The vacation houses may NOT h	e handed over to other persons!	
Name	*	
Desition and descent	Research and develoment	
Position and department	Research and develoment	
E-mail	ad@norman.com	
Phone	+45 33 22 22 11	
Name of the house P	referred week Alternative	
Florida	20 💌 23 💌 24 💌	
Please enter your name		Apply



# 1.13.3 ErrorMessagePhone

#### Type: text

**Description**: The setting specifies a message for asp.net validators which are assigned to 'phone' text box of 'vacation signup' service form. This setting affects behavior of 'Intranet Vacationhouse' sublayout (assigned to 'Intranet.Vacationhouse' template).

#### Front-end view:

Intranet frontpage		
This content is available in:	English	₫ 岳 *⁄
Vacation Signup		
1. Write Name, email and pl	none number	
2. Add favorite week and als	o your second and third favorite	
You will get an answer imme	diately!	
The vacation houses may NC	)T be handed over to other persons!	
Name	Anders Demo	
Position and department	Research and develoment	
E-mail	ad@norman.com	
Phone	*	
Name of the house	Preferred week Alternative	
Florida	24 💌 23 💌 25 💌	
		Asslu
<ul> <li>Please enter you pho</li> </ul>	ne number	Apply



## 1.13.4 ErrorMessagePreferred

#### Type: text

**Description**: The setting specifies a message for ASP.NET validators which are assigned to the 'preferred week' drop down list of the 'vacation signup' service form. This setting affects behavior of the 'Intranet Vacationhouse' sublayout (assigned to the 'Intranet.Vacationhouse' template).

#### Front-end view:

Intranet frontpage		
This content is available in: <u>Enq</u>	lish	吾 嶅 */
Vacation Signup		
1. Write Name, email and phone	number	
2. Add favorite week and also yo	ur second and third favorite	
You will get an answer immediate	aly!	
The vacation houses may NOT be	handed over to other persons!	
Name	Anders Demo	
Position and department	Research and develoment	
E-mail	ad@norman.com	
Phone	+45 33 22 22 11	
	Alternative Alternative 32  25	Apply



## 1.13.5 ErrorMessageWorkplace

#### Type: text

**Description**: The setting specifies a message for asp.net validators which are assigned to 'position and department' text box of 'vacation signup' service form. This setting affects behavior of 'Intranet Vacationhouse' sublayout (assigned to 'Intranet.Vacationhouse' template).

#### Front-end view:

Intranet frontpage		
This content is available in:	English	₫ <u>8</u> *⁄
Vacation Signup		
1. Write Name, email and p	hone number	
2. Add favorite week and als	o your second and third favorite	
You will get an answer imme	diately!	
The vacation houses may N	OT be handed over to other persons!	
Name	Anders Demo	
Position and department		
E-mail		
E-mail	ad@norman.com	
Phone	+45 33 22 22 11	
Name of the house	Preferred week Alternative	
Florida	22 💙 32 💙 25 💙	
Please key in where	you work (location/department)	Apply



## 1.14 Activity Search

The description of settings located in the Activity search section of the Main Settings item.

### 1.14.1 ActivitySearchCalendarText

#### Type: text

**Description**: The setting specifies text for the 'search activity calendar' service which will be rendered as a header above the calendar control.

#### Front-end view:

nter	nt is	avai	lable	in:	Eng	lish				*0
\c	tiv	/it	v	-a	lei	nd	er			
			<u> </u>	- 4						لتشا
are	look	ina f	ora	ctivi	ties.	this	s the right	nlace! Sport	s, Museum exci	ursions.
	/00 0					cins	s the right	place: Spore	s, Huseum exc	11310113,
as	peci	fic ad	tivit	, vo	u ha	ve to	use the 'S	EARCH'-fund	tion. For examp	le: Type
							all football			
	C	- 1						( and a second se		
1	Sear	ch u	sing	cale	ndar	,	)	Sea	arch using text	
		ch u	2			≥	)	Sei	arch using text	
			2				)	Se: From	arch using text	
	No M		nber W	20 T			)			
<u>&lt;</u> S	No M	ven T	nber W 29	20 T	08 F <u>31</u>		)		то 	-12-2006
<u>&lt;</u> S	No M <u>27</u> <u>3</u>	ven T <u>28</u> <u>4</u>	nber W <u>29</u> <u>5</u>	T <u>30</u>	08 F <u>31</u>	≥ S 1 8			то 	-12-2006
≤ <b>s</b> 26 2 9	No M <u>27</u> <u>3</u> 10	T <u>28</u> <u>4</u> <u>11</u>	12	200 T <u>30</u> <u>6</u> 13	08 F <u>31</u> <u>7</u> <u>14</u>	≥ \$ 1 8 15		From	то 	-12-2006
≤ <u>26</u> <u>2</u> <u>9</u> <u>16</u>	No M 27 3 10 17	T <u>28</u> <u>4</u> <u>11</u> <u>18</u>	w 29 <u>5</u> 12 19	200 T <u>30</u> <u>6</u> <u>13</u> <u>20</u>	08 F <u>31</u> 7 <u>14</u> 21	≥ \$ 1 8 15 22		From	то 	-12-2006
≤ <u>26</u> <u>2</u> <u>9</u> <u>16</u> <u>23</u>	No <u>27</u> <u>3</u> <u>10</u> <u>17</u> <u>24</u>	T 28 4 11 18 25	12 12 26	200 T <u>30</u> <u>6</u> 13 20 <u>27</u>	08 F <u>31</u> <u>7</u> <u>14</u>	≥ \$ 1 15 22 29		From	то 	-12-2006



# 1.14.2 ActivitySearchDateText

#### Type: text

**Description**: The setting specifies a sample date which will be rendered on the 'search activity calendar' service form to help user to enter a date in the search form.

#### Front-end view:

is conte	nt is	avai	lable	e in:	End	glish	20
Ac	tiv	/it	y (	ca	le	no	
you are	look	ing f	or a	ctivi	ties,	, this	ight place! Sports, Museum excursions,
oking -							
							e 'SEARCH'-function. For example: Type ball activities.
	Sear	ch u	sing	cale	enda	r	Search using text
<u>&lt;</u>	Sear		<del>sing</del> nber			r ≥	Search using text
	Sear		_			r ≥ S	Search using text
	Sear No M	ven T	_	7 20 T		r ≥ 1	
≤ S	Sear No M	ven T <u>28</u>	nber W 29	7 20 T	08 F <u>31</u>	r S 1 8	
≤ S	Sear No <u>M</u> <u>27</u> <u>3</u>	T <u>28</u> <u>4</u>	nber W 29	20 T <u>30</u> <u>6</u>	08 F <u>31</u> <u>Z</u>	≥ \$ <u>1</u> 8	
≤ <u>s</u> 26 2	Sear No <u>M</u> <u>27</u> <u>3</u>	T <u>28</u> <u>4</u> <u>11</u>	nber W <u>29</u> <u>5</u> <u>12</u>	20 T <u>30</u> <u>6</u> 13	08 F <u>31</u> <u>7</u> <u>14</u>	≥ \$ 1 <u>8</u> 15	From To
≤ s 26 2 9 16	Sear No <u>M</u> <u>27</u> <u>3</u> <u>10</u>	T 28 4 11 18	12 19	20 T <u>30</u> <u>6</u> <u>13</u> <u>20</u>	08 F <u>31</u> Z 14 21	≥ \$ 1 8 15 22	From To

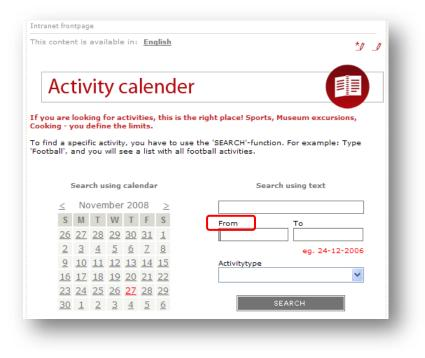


## 1.14.3 ActivitySearchFromText

#### Type: text

**Description**: The setting specifies text for the 'search activity calendar' service which will be rendered as a header above the 'from date' text box in the group of controls where a user can specify searching activities attributes.

#### Front-end view:



## 1.14.4 ActivitySearchNoResultsText

#### Type: text

Description: The setting specifies:

- 1) text which will be rendered on 'search activity' service page ('Intranet ActivitySearch' sublayout, assigned to 'Intranet.ActivityCalendar' template)
- 2) on 'activities list' web part ('Intranet WebPart Activities' sublayout) if the last search for activities has no results

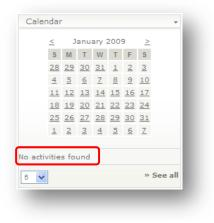


#### Front-end view:

1) text which will be rendered on 'search activity' service page

A	ct	tiv	/it	v	-a	le	nc		
				<i>,</i> ,	-u				
ou a king							, this	right place! Sports, Museum excu	rsions,
-							ave t	he 'SEARCH'-function. For exampl	e: Type
								tball activities.	ci ijpc
	5	Sear	ch u	sing	cale	enda	r	Search using text	
<	2	No	ven	nber	20	80	$\geq$		
	S	М	Т	W	Т	F	S	From To	
2	26	<u>27</u>	<u>28</u>	<u>29</u>	<u>30</u>	<u>31</u>	<u>1</u>	11/12/2008 11/14/20	08
	2	<u>3</u>	<u>4</u>	<u>5</u>	<u>6</u>	7	<u>8</u>	eg. 24-	12-2006
	9	10	<u>11</u>	<u>12</u>	<u>13</u>	14	<u>15</u>	Activitytype	
1	<u>16</u>	17	<u>18</u>	<u>19</u>	<u>20</u>	<u>21</u>	<u>22</u>		*
2	23	<u>24</u>	<u>25</u>	<u>26</u>	27	<u>28</u>	<u>29</u>		
	<u>30</u>	1	2	<u>3</u>	4	<u>5</u>	<u>6</u>	SEARCH	
3									

2) on 'activities list' web part





# 1.14.5 ActivitySearchSearchText

#### Type: text

**Description**: The setting specifies text for the 'search activity calendar' service which will be rendered as a header above the group of controls where a user can specify attributes of searching activities.

#### Front-end view:

is conte	ent is	avai	lable	e in:	En	<u>qlish</u>	
Ac	tiv	/it	y o	ca	le	nc	
you are oking -							right place! Sports, Museum excursions,
find a	speci	fic ad	tivit	y, yc	ou ha	ave t	the 'SEARCH'-function. For example: Typ otball activities.
otball,	anu	you	will S	eea	1150	with	orban activities.
	Sear	ch u	sing	cale	nda	r	Search using text
<u> </u>		oven	-			r ≥	Search using text
≤ S			-				Search using text
S		oven T	nber W	20 T	08 F		
S	No M 5 27	oven T	nber W 29	20 T	08 F <u>31</u>		
S	No M 27 3	ven T <u>28</u>	nber W <u>29</u> <u>5</u>	T 7 <u>30</u> 6	08 F <u>31</u> Z	≥ \$ 1 8	From To
s 20 2 9	No M 27 3	T 28 <u>4</u> 11	w 29 <u>5</u> 12	20 T <u>30</u> <u>6</u> <u>13</u>	08 F <u>31</u> <u>7</u> <u>14</u>	≥ \$ 1 8 15	From To
20 20 9 10	No M 27 3 10	T 28 4 11 18	W 29 <u>5</u> 12 19	20 T <u>30</u> <u>6</u> <u>13</u> <u>20</u>	08 F <u>31</u> Z <u>14</u> 21	≥ \$ 1 8 15 22	From To

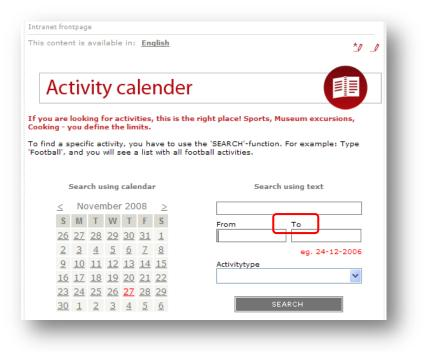


## 1.14.6 ActivitySearchToText

#### Type: text

**Description**: The setting specifies text for the 'search activity calendar' service which will be rendered as a header above the 'to date' text box in the group of controls where a user can specify attributes of searching activities.

#### Front-end view:



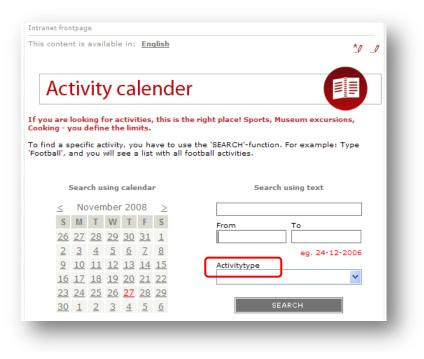


## 1.14.7 ActivitySearchTypeText

#### Type: text

**Description**: The setting specifies text for the 'search activity calendar' service which will be rendered as a header above the 'activity type' drop down list in the group of controls where a user can specify attributes of searching activities.

#### Front-end view:





## 1.15 Search

The description of settings located in the Search section of the Main Settings item.

### 1.15.1 Item Not Found Message

#### Type: text

**Description**: The setting specifies a text which will be rendered by the 'site search' service ('Intranet.Search' sublayout assigned to the 'Intranet.Search' template) in the list of search results if an item was referenced by the search index but was not found in the database.

#### Front-end view:

1) A user searched 'football team' first.

1	and really particular
s content is availabl	e in: English Danish
Search	n
Searci	1
Enter search word or	phrase
football team	Search
Search in docur	nents and files
Search in all lar	aquages
You	ir search ' <b>football team</b> ' returned 1 document(s)
Football team	search rootball team retained 1 docament(s)
Football team	
	football team is going to participate in regional football
championship /Test-2/Forum/Foo	tball-team.aspx



2) The 'football team' item was deleted. The search yields the 'Item not found message'. Note that since the search index was not rebuilt 1 document is still found.

Search	
Enter search word or phrase	
football team	Search
Search in documents and files	
Search in all languages	
Your search ' <b>football team</b> ' returned 1 do	cument(s)



# 1.15.2 Results per page

#### Type: text

**Description**: The setting specifies the number of entries from results of the 'site search' service which will be displayed on the page.

#### Front-end view:

Results per page:
3
Intranet frontpage
This content is available in: English Danish
Search
ocuren
Enter search word or phrase
norman Search
Search in documents and files
Search in all languages
Your search ' <b>norman</b> ' returned 61 document(s) «« <u>1 2 3 4 5 6 7 8 9 10</u> »»
Norman Group Board Norman Group Board
Norman Group Board /Organization/Organisation-chart/Norman-Group-Board.aspx
/ Organization/ Organisation-chart/ Norman-Group-Board.aspx
Norman Furniture
Norman Furniture Norman Furniture
/Organization/Organisation-chart/Norman-Group-Board/Norman-Furniture.aspx
Norman Cafeteria
<pre> Norman Furniture's cafeteria is known for it's service and excellent food! Every single day!</pre>
Norman Cafeteria
Norman Cafeteria /Test-2/Cafeteria/Norman-Canteen.aspx
<pre>«« 1 2 3 4 5 6 7 8 9 10 »»</pre>



## 1.16 Slideshow

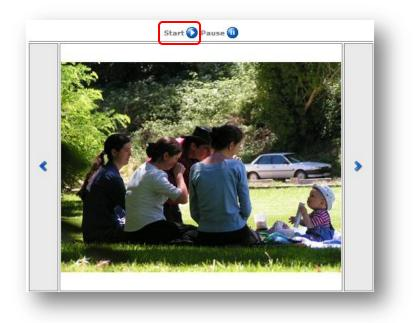
The description of settings located in the Slideshow section of the Main Settings item.

### 1.16.1 SlideshowButtonStartText

#### Type: text

**Description**: The setting specifies a text for the 'slideshow' service 'start' button. The text is used as a tooltip for the 'start' image button and as a label for it. This setting affects the 'Intranet Slideshow' sublayout (assigned to 'Intranet.Slideshow' template).

#### Front-end view:





### 1.16.2 SlideshowButtonPauseText

#### Type: text

**Description**: The setting specifies a text for the 'slideshow' service 'pause' button. The text is used as a tooltip for the 'pause' image button and as a label for it. This setting affects the 'Intranet Slideshow' sublayout (assigned to 'Intranet.Slideshow' template).

#### Front-end view:





# 1.16.3 SlideshowButtonPreviousText

#### Type: text

**Description**: The setting specifies a text which will be rendered as a tooltip for the 'slideshow' service 'previous' image button.

#### Front-end view:





# 1.16.4 SlideshowButtonNextText

#### Type: text

**Description**: The setting specifies a text which will be rendered as a tooltip for the 'slideshow' service 'next' image button.

#### Front-end view:





# 1.16.5 SlideshowThumbnailsLabel

#### Type: text

**Description**: The setting specifies text for the header of the 'slideshow' service 'thumbnails' section. **Front-end view**:



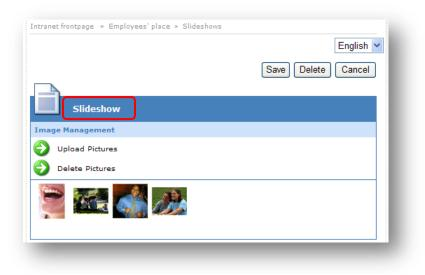


### 1.16.6 SlideshowEditorTitle

#### Type: text

**Description**: The setting specifies a text for the title which will be rendered on the Sitecore Intranet Portal front-end editor above the control which allows manipulating with images of a current slideshow if a user edits an item based on the 'Intranet.Slideshow' template.

#### Front-end view:



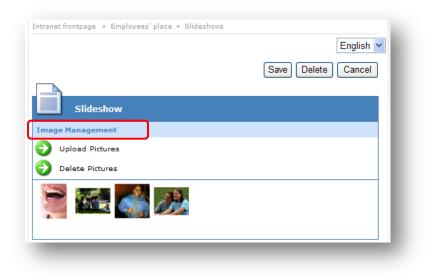


### 1.16.7 SlideshowEditorSubTitle

#### Type: text

**Description**: The setting specifies a text for the title which will be rendered on the Sitecore Intranet Portal front-end editor as a header for the control which allows manipulating with images of a current slideshow if a user edits item based on the 'Intranet.Slideshow' template.

#### Front-end view:

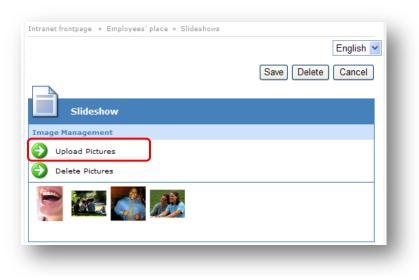


### 1.16.8 SlideshowEditorUpload

#### Type: text

**Description**: The setting specifies a text which will be rendered as a caption for the 'upload pictures' button in the control which allows manipulating with images of a current slideshow from the Sitecore Intranet Portal front-end editor.

#### Front-end view:





### 1.16.9 SlideshowEditorDelete

#### Type: text

**Description**: The setting specifies a text which will be rendered as a caption for the 'delete pictures' button in the control which allows manipulating with images of a current slideshow from the Sitecore Intranet Portal front-end editor.

#### Front-end view:





## 1.17 MediaLibrary

The description of settings located in the MediaLibrary section of the Main Settings item.

### 1.17.1 MediaPickerPublicRoot

Type: tree

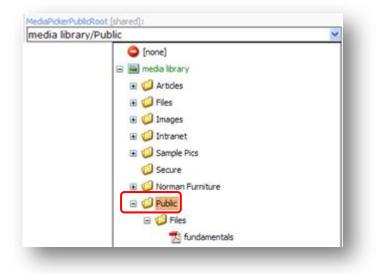
**Description**: The setting specifies:

- an item which will be used as a public root item for the Sitecore Media Picker service. It means that Media Picker will allow users upload items to Media Library only under an item in the Sitecore Media Library.
- 2) Also the setting affects the behavior of the 'insert internal link' service embedded into the Rich Text Editor. A user can insert a link using this service only to those media items which are placed under an item in Sitecore content tree which is referenced by the setting.



#### Front-end view:

1) an item which will be used as a public root item for the Sitecore Media Picker service



/Norman Furniture/Profiles/Untitled 10	(QQL)	
3	Intranet - Sitecore Webpage Dia	log 🕅
	Media Browser	w <sub>5</sub>
8	You can select the image or file t	hat you wish to open here.
6	Name	
Interests	E Planc	
How results the second second second	🔁 fundamentals	$\bigcirc$
	🗟 🥥 Images	V.
B Z U + E T I	ancient_book	
	Name: //mages/ice_cube	
	Upload	OK Cancel
1 (> Q	http://localhost/site%20tools/IntranetMed	diaPicker. 😏 Local intranet



2) the 'insert internal link' service embedded into the Rich Text Editor

	a a o · · · a a a a a a a a a a a a a a	
I have many interests	Intranet - Sitecore Webpage Dialog     Iink Dialog     You can link to another item or a media item here. When done click the Link button	<b>X</b>
	Internal Link Media Items       Name     Description       Image: State     Image: State	
Preferred language	■ ancient_book. ⊘ ice_cube	
Job description Purpose	Uploa Link Ca	d 🗸

### 1.17.2 Max Image Width (MaxImageWidth)

#### Type: text

**Description**: The setting specifies the maximum width of image which will be rendered on a page. If an image width is greater than the value of the setting, the image will be scaled to fit the specified width. By default, the setting affects the behavior of the 'sc:scaledImage' xsl control.

### 1.17.3 ListMaxImageWidth

#### Type: text

**Description**: The setting specifies the maximum width of images which will be rendered in the list of items. If an image width is greater than the value of the setting then the image will be scaled to fit the specified width. By default, this setting affects the behavior of the 'Intranet NewsArchive' sublayout (assigned to 'Intranet.NewsArchive' template), the 'Intranet NewsFrontpage', the 'Intranet NewsList'(assigned to the 'Intranet.NewsSection' template) renderings and the 'Corporate news' web part.

Sitecore® is a registered trademark. All other brand and product names are the property of their respective holders. The contents of this document are the property of Sitecore. Copyright © 2001-2009 Sitecore. All rights reserved.



## 1.18 System Folders

The description of settings located in the System Folders section of the Main Settings item.

### 1.18.1 ActivityCalendarFolder

Type: reference

**Description**: The setting specifies a reference to the item under which all intranet activities are stored.

### 1.18.2 ActivityTypesFolder

Type: reference

**Description**: The setting specifies a reference to the item under which all intranet activity types are stored.

### 1.18.3 DocumentTypesFolder

Type: reference

**Description**: The setting specifies a reference to the item under which all known document types are stored.

### 1.18.4 LocationsFolder

Type: reference

Description: The setting specifies a reference to the item under which all locations are stored.

### 1.18.5 PortalZonesFolder

Type: reference

**Description**: The setting specifies a reference to the item under which configuration for Sitecore Intranet Portal front page web parts are stored.

### 1.18.6 TargetGroupsFolder

Type: reference

**Description**: The setting specifies a reference to the item under which the hierarchy of the site target groups for the data channeling framework are stored.

### 1.18.7 ToplconLinksFolder

Type: reference

**Description**: The setting specifies a reference to the item under which all entries for the site top icon links are stored.

### 1.18.8 UserProfileFolder



#### Type: reference

**Description**: The setting specifies the reference to the item under which all items that store extra data for user profiles are placed.

### 1.18.9 SlideshowsFolder

Type: reference

**Description**: The setting specifies the reference to the media library folder under which all slideshows images are stored.